

Sarah

CURRENT OFFICERS:

President

Sarah Crew (561-809-0244) <u>sfcrew41@gmail.com</u>

President-Elect: Frieda Tobeck (561-403-5150) earpower1@gmail.com

Secretary: Marcia Degner (561-243-1776) msdegner@gmail.com

Treasurer: Karen Berman (954-729-7893) <u>foreversweetpea@comcast.net</u>

Membership Director: Ellen Birnbaum (561-703-2350) twinee38@gmail.com

Program Director: Sheryl Platt (561—756—5179) Sherylplatt3@gmail.com

Publication Director: Deb Shoemaker (954-629-1720) DebShoemaker22@gmail.com

Technology Director: Ann Ford (512-289-0797) ann.k.ford@gmail.com

QOV Program Chair: Rochelle Staiano (203-505-0273) sashakins@hotmail.com

Outreach Program Chair: Linda Eddy (561-376-3996) eddylinda1007@yahoo.com

VOLUNTEERS NEEDED:

The following positions are open and we need help:

- Program Chair
- Newsletter Assistant
- Photographer (in-person meetings only; no experience necessary)

TURNOVER OF THE GAVEL









CARING HEARTS



Please share your thoughts and prayers with Pat Lynes' for the passing of her son, Doug.

Barbara Murphy's husband passed away; prayers are sent out to Barbara and her family.

Prayers to Diane Provost for the loss of her father.

Wishes for a quick recovery from Covid to Linda Eddy and Judy Shelton. Hope you are back on your feet and feeling better soon.

Caring Hearts is an on-going part of our newsletter. Any information to be included in this portion of the newsletter should be emailed to: DebShoemaker22@.com.

UPCOMING PROGRAM HIGHLIGHTS:

January 11, 2022

Linda Martin-Mills presents "The Reluctant Quilter"

I am a wife, mother and new grammy to 6 month old. I am a Registered Nurse for a major hospital in New Jersey as a patient advocate and Patient Experience Manager. I handle all complaints and grievances as part of my job so sewing is my Zen time. I will tell you about my very reluctant journey into guilting and share in a power point presentation. You will see the fruits of my labor taking class after class from national speakers who I now count as friends. I have held almost every position in my guild and will encourage the members of your guild to join in and get all the benefits of the work that goes into running the guild.

I love every facet of quilting but tend to piece and applique by machine more than do handwork. I have a need for speed and the machine lets me fly! I am so excited to spend time with you all. See you in January!

Location: Zoom

Guest Fee: \$10.00





UPCOMING PROGRAM HIGHLIGHTS:

February 8, 2022

Bernie & Shelley Tobesch, owners of Little Oak Pattern Company present "How your Machine May be Working Against Your Accurate Piecing"





Bernie is a sewing machine technician with 44 years of experience. After moving to Canada from Germany at the age of 6, he traded his lederhosen for jeans and has never looked back. In his career, he has serviced over 50,000 sewing machines of all brands. He is the author of "You And Your Sewing Machine" and "Sewing Machine Reference Tool" from C&T Publishing.

Shelley has been a passionate quilting instructor for 30 years. She has developed many new methods and tools, to help you get spectacular results. She is the author of " Easy Precision Piecing" from C&T Publishing. Shelley's new System for accurate piecing, and organization, are getting rave reviews from beginners and seasoned quilters alike!

Whether it's Easy Precision Piecing or Build a Better Relationship with Your Sewing Machine, we are sure you will learn a lot and have some laughs doing it! Our goal, is to give information in a very understandable and fun way that makes learning a pleasure. By having two instructors, we are able to offer more one on one time than you would normally get in class. It's a great way to learn!

Location: Zoom

Guest Fee: \$10.00

ANNUAL

MEMBERSHIP DUES

`MEMBERSHIP HAS ITS PRIVILEGES'

Membership dues were lowered for 2021 to \$36.00 as a courtesy during this horrendous pandemic. **Membership dues for 2022 have been set at \$50.00** which is our regular rate of \$45 plus \$5.00 to cover additional banking fees that allow us to accept credit card payments on our website.

Remember, your membership dues enable us to bring you award winning quilting teachers every month. They also cover Guild operating expenses such as Zoom, Website, meeting venues, liability insurance, supplies for QOV and Outreach Programs, Hot Seat Poker prizes, and more.

Dues may be paid by credit card or PayPal on the Guild's website: <u>QuiltGuildbytheSea.com</u> or checks may be sent to the Guild's PO Box or our Treasurer's home address 8716 Sunbeam Mountain Terrace Boynton Beach FL 33473

For further information contact: Ellen Birnbaum via email: <u>twinee38@gmail.com</u>



SPRING CAMP 2022

Pique-Nique in the Park

Join Quilt Guild by the Sea's **8th Annual Spring Camp**. Everyone makes memories with their friends and receives a surprise or two!

Place, Dates and Times:

- Junior League of Boca Raton: <u>261 NW 13th</u> <u>Street</u>, <u>Boca Raton</u>, FL <u>33432</u>
- Wednesday, March 30 from 9:30am to 9:00pm
- Thursday, March 31 from 9:00am to 9:00pm
- Friday, April 1 from 9:00am to 4:00pm

What to Bring:

•Your sewing machine with basic accessories and your sewing projects.

•All sewing machines, tools, and fabrics can be left in the room on Wednesday and Thursday nights.

•Your lunch, drinks for all days.

<u>Cost</u>:

\$60.00 per person.

- The cost includes your dinner on Thursday night. Please check with us later for the menu. Note: If the menu does not meet special diet requirements, you must bring your own dinner.
- There is a fridge and a microwave for your convenience.

Payment Instructions:

Mail payment « ON or AFTER » January 1st, NO EARLIER

• Send to: Quilt Guild by the Sea

c/o Lee Hasse

398 NE 24th Street, Boca Raton, Fl 33431
























"WHAT WAS I THINKING" SALE

Wow! We had wonderful participation for our "What Was I Thinking" sale in December. Approximately 44 members attended and two guests. We earned \$1260.00 by selling fabric, notions, etc. and through the silent auction of finished and unfinished quilt tops. Thank you everyone for their donations and support of our Guild.



















THE SILENT AUCTION








THE SILENT AUCTION QUILTS (Cont'd)

















"THE FRANK MCGEE MEMORIAL QOV WORKSHOP"

Nominate a Veteran

Do you know a deserving Veteran that was touched by war? It is time to nominate them. We are hoping to restart our Quilts of Valor awards in 2021 and we have many quilts available right now to present. Reserve one for a family member, a friend, a colleague, a neighbor, etc...or tell them how to nominate themself.

It's easy to nominate a Veteran in 4 easy steps:

- Sign in to **QOVF.org**
- Click "Nominations and Awards" at the top of the page
- Read the Eligibility and Mission of Quilts of Valor
- Click the box for "online nomination form" and complete the form
- In the comments area, please write that you wish to have this quilt request going to Quilt Guild by the Sea.

WRAPPERS NEEDED:

• Volunteers are needed for Broward County to attend QOV quilt presentations, and assist with wrapping the quilt around the recipient. Anyone interested should contact Rochelle Staiano, QOV Program Chair, at 561– 509-9914 or via email, <u>sashakins@hotmail.com</u>.

QOVF ON AMAZONSMILE

What is AmazonSmile?

AmazonSmile is a simple and automatic way for you to support your favorite charitable organization every time you shop at no cost to you. When you shop at <u>smile.amazon.com</u>, you'll find the exact same low prices, vast selection, and convenient shopping experience as <u>Amazon.com</u> with the added bonus that Amazon will donate a portion of the purchase price to your favorite charitable organization. You can choose from over one million organizations to support.

How do I shop at AmazonSmile?

To shop at AmazonSmile simply go to <u>smile.amazon.com</u> from the web browser on your computer or mobile device. You may also want to bookmark <u>smile.amazon.com</u> to make it even easier to return and start your shopping at AmazonSmile



.: quilt of valor :.



QUILT GUILD BY THE SEA

QUILTS OF VALOR JOB DESCRIPTION

- Cut and prepare kits for QOV tops for members to sew at home
- Collect completed kits from members.
- Arrange for completed quilt tops to go to the longarmer.
- Bring uncompleted quilts for members to bind and to make pillowcases (if not already made).
- Collect completed quilts.
- Order appropriate fabric as needed.

QOV PRESENTATION:

The 80th anniversary of the bombing of Pearl Harbor was on December 7th. Pat Lynes and Marie Christine Leavitt joined in the ceremony honoring WWII veterans with Quilts of Valor. They presented 14 quilts with the help of ROTC Cadets.

The group that put on the program honors not only the men that served in the military but also the families that kept the home fires burning. There was also entertainment by the Victory Dolls; they performed music from the 40's and made a big fuss over the Vets.




























- This year, we 225 Comfort Quilts (compared to last years 218) to recipients at the Infusion Center and Trauma Center. Great job! Is our goal 250 next year?
- Needed: Men's and teenage boy/boy Comfort quilts.
- Juvenile Comfort Quilts are needed in Trauma Centers. Crib size is suggested.
- Novelty and juvenile fabrics are needed as well as 2 yard measures of fabric for backings.

Comfort quilt size specifications are:

- A maximum of 40" wide, and a minimum of 48 - 54" in length.
- NOTE: Quilt tops should be 40" wide so that we can use one width of fabric and do not have to piece the backs. If you are using your own backing and batting and are doing your own quilting, feel free to make them wider and/or longer.
- The size of the NICU coverlets quilts is **36" X 36".**



- Longarmers are needed to quilt Comfort Quilts. If you would like to volunteer your skills, please contact Linda Eddy.
- Contact: Maureen Drudi at 954-918-3377 or email: <u>drudimo@gmail.com</u> with any questions.





QUILT GUILD BY THE SEA NEWSLETTER Page 23 COMFORT OUILT THANK YOU NOTE: Ladies. 12/3/21 Joday was my first day of chamotherapy at Boca Hapital. It was a long day, made so much more comfortable by the beautiful quilt you made alt is truly a prece of art. I love it and look forward to using it for my next 11 servions. I used it as a lap pad to write on hold my tablet. Write on hold my tablet. at home its on our footband in the bedroom. Thank you, in the bedroom. Thank you, Thank you Quitt Guild by the Sea Love, Luanne Freeman XOXO

FIDGET QUILTS:

- Join the Fidget Challenge! It's as simple as creating 1 Fidget quilt per month.
- The demand for Fidget Quilts is higher than we are able to meet. Think about using a UFO or some unfinished projects and turning them into Fidgets!
- Fidget Quilts are needed for children as well.
- Needed: Embellishments, knick-knacks, and any other fun objects to create Fidget quilts! Please contact Ellen Heckler if you have anything to donate.



For additional information, please contact Ellen Heckler (561-245-8280) or by email ellen.heckler@gmail.com















Rochelle Staiano:

Cork Coasters done on embroidery machine.





Ellen Heimlich

Jo Wilson



COMFORT BEARS:


- Janet Copens reports there are bears waiting for their new homes.
- More Bears are needed and greatly appreciated!
- Comfort Bear kits complete with paper pattern, fabric, and ready-to-sew-on bear faces are available. This is a quick and easy project that will make a child smile. Please do not fringe corduroy bears — they shred!!
- Pattern and instruction for the Bear can be found on the QGbtS website.
- Contact Janet Copen at (954) 632-1181 or email jecopen@aol.com for additional information.



For Knitters and Crocheters:

- This year, 139 Hats for Chemo patients, 26 Hats to NICU, 45 pairs of Booties to NICU, and 7 burp pads were delivered.
- Knit and Crocheted Caps have been well received. Additional caps have been requested.
- Contact Linda Bouvier at (561) 498—9777 or email lbouvier@bellsouth.net for additional information.









Sheila Solen



Sheryl Platt









WILD 'N WACKY HOLIDAYS IN JANUARY:

January 2: Science Fiction Day

- January 3: Thank God It's Monday!
- January 6: Cuddle Up Day
- January 9: Static Electricity Day
- January 10: Save the Eagle Day
- January 14: Dress Up Your Pet Day
- January 15: National Bagel Day
- January 19: Popcorn Day
- January 20: National Cheese Lovers Day
- January 23: National Handwriting Day
- January 28: International Lego Day
- January 31: National Hot Chocolate Day























